

Wheel and tele wheeled loaders

5075, 5085, 5095, 5085T



Rooted service providers.

Wheel loaders and tele wheeled loaders of the 5-series.



Safe in every respect – Wheel loaders and tele wheeled loaders from Kramer.

Safety, comfort and a variety of options are top priority at Kramer, which can be seen in every detail of our products. You can rely completely and entirely on Kramer wheel loaders and tele wheeled loaders in any application.

Our all-wheel steering and undivided frame ensure excellent stability at all times. In addition, a long service life as well as the economic efficiency ensure even more investment security: A broad range of attachments for application year-round makes our wheel loaders and tele wheeled loaders true multi-taskers.

Your success. Our benchmark.

Sophisticated machines – from the beginning.

With products from Kramer, you are choosing a machine whose design and development focused on one thing: hard everyday work. From the start, we make sure that our products meet the requirements of our customers both present and future. Challenging longterm tests with several thousand hours of operation ensure the high quality and marketability of all new machine generations.

Always available - when you need us.

Benefit from our first-class all-round service: whether in the provision of original spare parts or professional diagnostics and maintenance. A comprehensive dealer network with trained service employees is available to you.

Made in Germany – in demand world-wide.

Kramer-Werke based in Pfullendorf is one of the world's leading manufacturers of compact construction equipment. The highest standards for materials, technology and quality are the guarantee of our powerful and durable products.



The wheel loaders of the 5-series



5075

Bucket capacity: 0,75 m³



5085

0,85 m³



5095

Bucket capacity: 0,95 m³



5085T

0,85 m³



Outstanding manoeuvrability. Extreme stability. Constant payload.

Safe and efficient working guaranteed to you in every situation by using the wheel and tele wheeled loaders from Kramer.

However, safety for Kramer covers many other aspects. The proven quality ensures a high investment security – you can always rely on a Kramer.









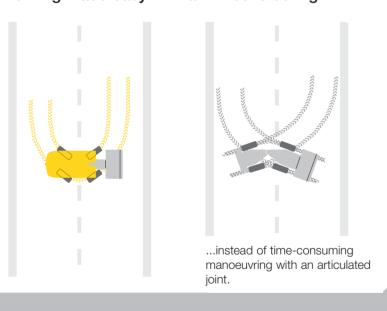




1 Excellent stability even when operating on uneven ground: The undivided frame provides superior stability.

- 2 The high level of manoeuvrability: of the all-wheel steer wheel loaders and tele wheeled loaders is particularly useful in tight spaces.
- 3 Even with a heavy load: Constant payload at any steering angle.

Turning made easy with all-wheel steering...



Undivided chassis for a high level of stability... ...without a shift in the centre of gravity.

Constant leverage for constant payload Constant payload Dypeoly Read to be a steering angle of the competition (articulated)

Outstanding manoeuvrability

The all-wheel steering and the steering lock of 40 degrees on each axle allow you a high degree of manoeuvrability. This makes many manoeuvres superfluous and shortens traversing and cycle times.

High stability

Our wheel loaders are designed with an undivided chassis that prevents shifts in the centre of gravity, even on full steering angle. This ensures high levels of stability even when working on uneven ground.

Constant payload

The undivided chassis prevents the clearance between the counterweight and loading system from changing. The result: Constant leverage that makes working safe in all load situations. In the process, the payload always stays the same, regardless of the steering angle.

More performance, less exhaust emissions.

The engine concept of the 5-series convinces trough high performance efficiency and the latest exhaust emission technology. The 55 kW Kohler engines in the models 5085 (optional), 5095 and 5085T meet the requirements of exhaust emission level IIIB and are outfitted with a diesel oxidation catalytic converter (DOC) as a standard. With 300 Nm torque, they provide the highest performance. At the same time, however, the service and maintenance costs are kept low due to the completely maintenance-free DOC system.

The two wheel loaders 5075 and 5085 are fitted with a 35 kW engine from Yanmar and they fall into the exhaust emission level IIIA. The power-adjusted engine version of the machines provides lower operating and purchase costs. This is made possible by the lightweight design of both Kramer models, which is difficult to implement without the typical all-wheel steering. Time-tested and proven technology is used that does not require any type of exhaust after-treatment.



Level IIIA for 5075 and 5085:

- Electronically controlled drive system
- High-pressure drive system instead of medium-pressure drive system of the previous model
- Low purchase cost due to the poweradjusted engine version
- Simple time-tested and proven installed technology
- No exhaust after-treatment or exhaust gas recirculation necessary
- Excellent power to weight ratio thanks to Kramer's design



Yanmar 4TNV88

- Level IIIB for 5085, 5095 and 5085T:Electronically controlled drive system
- High-pressure drive system instead of medium-pressure drive system of the previous model
- No regeneration times
- No additional maintenance costs due to exhaust after-treatment
- Reduced fuel consumption
- Reduced operating costs
- Manufacturer's warranty 4 years/ 4000 h



Stable in ground conditions. Accurate on site.

A powerful drive system plus sophisticated safety and comfort functions - with this combination, Kramer wheel and tele wheeled loaders score both on the go as well as on construction sites.

Our wheel loaders 5085 (with 55 kw), 5095 and 5085T are also optionally available with a 30 km/h transmission. This allows you to save time on the road, which you can then use on site.




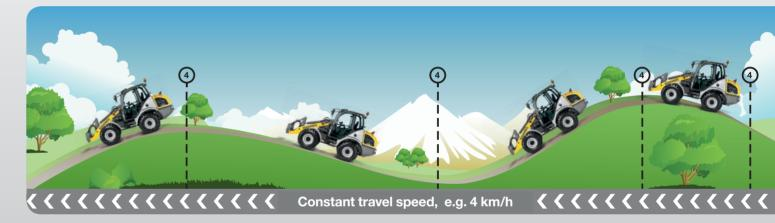


Soaked soils, wet or snow: Wheel and tele wheeled loaders also stand their ground on challenging subsurfaces thanks to the 100% connectable differential lock, which provides an even distribution of the drive force to all four wheels.









When using attachments that, for example, are operated at a constant high RPM, but at the same time with a very low travel speed (e.g. a sweeper), the specifications can be realised simultaneously by the creep speed controller in conjunction with the hand throttle.


There is no speed and rev. control via the foot pedals, which relieves the



The all-wheel steering is particularly manoeuvrable due
The front wheel steering offers conventional driving to its 2x40-degree steering angle.



behaviour, for example when driving on a road.



Crab steering is ideal for parallel movement and manoeuvring in confined spaces, e.g. when clearing industrial buildings.

Top performance of the drive system:

- Maximum traction and pushing force in all driving and working situations
- Sensitive, modern electronically controlled drive system
- Constant Speed Drive (CSD) with memory function
- 100% connectable differential lock for constant maximum traction



High load-carrying capacity. Easy to place loads at any height.

Reliable in stacking operation

Thanks to the P-kinematics, you have optimal control of all transported materials, because it ensures the attachments are moved parallel across the entire lifting range.

Convincing in bucket operation

The sophisticated combination of special Kramer bucket shape, high bucket apron, long bottom as well as the 50-degree tilt back and 45-degree tilt forward angles, ensures safe working, even with a full bucket.



Vollautomatischer Laststabilisator

Protects man and machine: The fully automatic load stabiliser dampens oscillations of the loader unit and/or the load, thus ensuring higher travel speeds, as well as more driving stability and comfort.

Transport securely: thanks to the bucket geometry and high tilt back andle





Maximise reach: The tele loading system increases the application areas of your machine.

Top-Performance of the loading system:

- Fully automatic load stabiliser for more driving comfort and safety
- P-kinematics for precise parallel guidance of the load across the entire lift height*
- A thousand-time-tested and proven quick-hitch system for the quick application of different attachments
- Ideal bucket geometry for optimal handling of bulk material


* 5085T has Z-kinematics with parallel guidance

Sensitive control. Tackle jobs powerfully.

Connect and disconnect attachments within seconds, sensitive control, quick work cycles and all of this with low noise levels in the cab. The technology of the work hydraulics of our machines makes this possible.

Standard bucket:

With and without ripper teeth for specific bulk density of 1,8 t/m³.



Side tilt bucket:

For metered filling and backfilling.



2


Light materials bucket and super light goods bucket:

For specific bulk density from 1,3 to 0,9 t/m³.



Power grab bucket:

For grabbing, metered spreading, planing and screeding. With and without ripper teeth for specific bulk density of 1,8 t/m³



5

High tip bucket:

For even greater overhead loading heights and dumping width.



Stacker:

Available with tine lengths from 1.0 to 1.2 metres, also with a hydraulically activated side thrust.

Other auxiliary devices per inquiry.

Top performance of the quick-hitch system:


- Lock outside of the dirty area to ensure a long service life of the hydraulic components and low wear
- More safety on the construction site due to two-hand operation (no undesired release)
- Quick tool exchange







The Kramer quick-hitch system: Drive up to the attachment. Hydraulically mount the attachment from the seat and with a clear line of sight. Control the process with the touch slide on the joystick.



Pressure release in the 3rd control circuit for easy connecting and disconnecting of attachments with hydraulically activated auxiliary functions.

Everything under control inside. Everything in view outside.

Kramer's newly designed cab is unique in this size class of machines. It is characterised by maximum comfort, optimal ergonomics and functionality in every detail.

The powerful heater and optional* air-conditioning system ensures comfortable work conditions at all times.

The joystick was also adopted from the time-tested and proven 80-series and ensures a safe and intuitive operation. The colour-coded keypady in the cabin also provide a high degree of clarity.

* For 5095 and 5085T

Colour-coding on the keypad:

four colours for even more safety.

Safety

Hydraulics Ele

Driving

Electrical system



Very spacious and perfect visibility to all sides.

Top performance of the cabin:

- Intuitive operation of the all-in-one joystick
- 3rd control circuit with proportional technology
- Keypad colour-coded by functions for intuitive operation
- Powerful heater, window ventilation and heating nozzles in the footwell
- Fully integrated optional air-conditioning system**
- Windscreen wipers with an interval switch for good visibility at all times
- Due to the suspended pedals, the cabin floor can be easily cleaned, thus ensuring a high level of safety when driving



Safe entry: due to the wide step-like entry



Everything in control at night: Switch lighting and well-thought-out arrangement of the operator's controls.



Sensitive and precise control of the machine and attachment via mechanically, pilot-operated joystick.

** For 5095 and 5085T

Simple maintenance. Rapid service.

We know that every minute of application count for you. That is why we already ensure during the design and development that you can quickly and easily maintain your wheel loader and tele wheeled loader.

The engine hood can be opened wide so that all maintenance points are conveniently accessible.

Kramer telematics:

Optionally, you can do well in terms of maintenance with the telematics.

Functions

Simple data access in real time

The GSM/GPS unit installed on the machine collects operating data in real time, which can be displayed directly online on the Trackunit Manager.

User-friendly monitoring

The Trackunit Manager is user-friendly and intuitive. It offers a range of simple tools that you can use to easily and efficiently track, monitor and manage your machines and fleet.

Adaptable and expandable

You can individually design your Trackunit Manager so that it precisely corresponds to your data and information needs. It can be expanded with additional functions if you modify your needs or your business grows.

Download reports

You can schedule and download a large selection of management reports. In this way, you simplify procedures and make sound strategic decisions.

Maximum transparency

The Trackunit Managers offer you complete transparency of your entire fleet. You can see the current location of each vehicle as well as the movement on a digital map.

Preventative alarm features


The integrated alarm module helps you to protect your high quality investment in the machinery and fleet against theft and unauthorised

Optimised maintenance

The Trackunit Manager helps you to optimise maintenance procedures. This leads to less downtime.

Top performance with maintenance and service:

- Quick maintenance due to good accessibility
- Reliable diagnostics via Kramer diagnostic software KADIAS
- 30,000 spare parts in stock for quick repairs world-wide.



Quick and easy service: reduces the downtime of your machine to a minimum.





Engine

Noise level 5075 / 5085

SOUND POWER LEVEL
Measured value
Guaranteed value
Noise level at the driver's ear in the cab
Noise Level 5085 / 5095 / 5085T
SOUND POWER LEVEL
Measured value
Guaranteed value
Noise level at the driver's ear in the cab
VIBRATIONS
Vibration total value of the upper body extremity
Highest effective value of weighted acceleration for the body

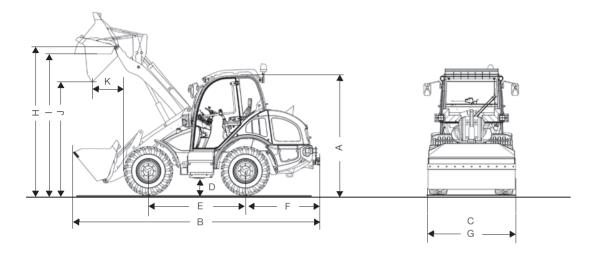
	(YANMAR, 4TNV 88)	db(A)
	_	100
	_	101
	_	74
ът	Engine (KOHLER, KDI 2504 TCR)	db(A)
	_	100
	_	101
	_	78
mity	$< 2.5 \frac{m}{s^2}$	$< 2.5 \frac{\text{m}}{\text{s}^2}$
ition	< 0,5 <u>m</u> S ²	< 0,5 m/S ²

	5075	5085	5095	5085T
OPERATING AND PERFORMANCE DATA				
Bucket content (standard bucket) m3	0,75	0,85	0,95	0,85
Operating weight (standard equipment) kg	4100	4450/4750	4800	5500
Quick-hitch system	hydraulic	hydraulic	hydraulic	hydraulic
ENGINE				
Туре	Yanmar	Yanmar/ Kohler	Kohler	Kohler
Type/ Model	4TNV88	4TNV88/	KDI 2504 TCR	KDI 2504 TCR
Power output kW	35	KDI 2504 TCR 35/55,4	55,4	55,4
Max. torque Nm at rpm/min	140 at 1400	140 at 1400/	300 at 1500	300 at 1500
Displacement cm ³	2190	300 at 1500 2190/ 2482	2482	2482
Exhaust emission stage		IIIA/ IIIB	IIIB	IIIB
Emissions		Tested and certified acc		
		rested and certified acc	bruing to 97700EC 2	012/40EC
POWER TRANSMISSION Drive unit		continuouoly variable by	drastatia avial piatar	goorboy
Drive unit		continuously variable hy 20 (series)	20 (series)	20 (series)
Travel speed km/h	20 (series)	30 (option)	30 (option)	30 (option)
Axles			y steering axles	
Total oscillating angle °	22	22	22	22
Differential lock	100% FA	100% FA	100% FA	100% FA
Service brake		hydraulic disc brake		
Parking brake			ical disc brake	
Standard tyres	12.5-18	12.5-18 / 12.5-20	12.5-20	12.5-20
STEERING AND WORK HYDRAULICS				
Functionality	Hydro	Hydrostatic all-wheel steering with emergency steering properties Front drum steering (option), crab steering (option)		
Steering pump		Gear pump	via priority valve	
Steering cylinder		Double-acting with independent synchronisation		
Max. steering lock °			2 x 40	
Work pump		Ge	ear pump	
Flow rate (pump) max. I/min	52	58/70	70	70
Pressure max. bar	210	210/240	240	240
KINEMATICS				
Design system	P-kinematics	P-kinematics	P-kinematics	Z-kinematics
Lifting force/ shearing force kM	28,9/28,6	36,8/35,4 (42,8/40,7)	42,8/41,1	31/49
Raise/ lower lift cylinder s	5,0/3,0	6,0/4,0 (5,5/4,0)	5,5/4,0	5,5/3,7
Tipping cylinder fill shovel/empty shovel s	2,5/3,0	2,4/2,6 (2,5/2,5)	2,5/2,5	2,6/3,5
Tilt-in and tilt-out angle °	50/45	50/45	50/45	40/40
Tipping load (standard bucket) kg	3150	3300/3650	3700	3150
Tipping load (stack) kg	2375	2500/2687,5	2875	2500
Payload S=1.25 (stacker) kg	1900	2000/2150	2300	2000
Payload S=1.67 (stacker) kg	1400	1450/1600	1700	1500
Digging depth mm	50	70/60	60	80
FILLING VOLUME				
Fuel/ hydraulic tank	75/64	75/64	75/64	75/64
ELECTRIC SYSTEM		·		·
Operating voltage V	12	12	12	12
Battery/ alternator Ah/A	77/80	77/80	100/80	100/80
	2,3	(100/80) 2,3/2,0		2,0

Subject to change without notice. Errors and omissions are reserved. The contractual agreement is expressly decisive.

24_25

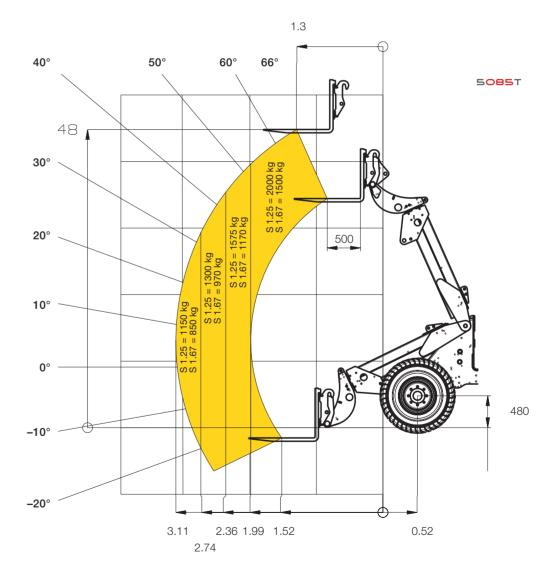
Dimensions.



DIN	MENSIONS
Α	Height mm
В	Length mm
С	Width mm
D	Ground clearance mm
Е	Distance between wheels mm
	Middle of front axle to tip tooth mm
F	Middle of the rear axle to the end of the vehicle mm
G	Bucket width mm
Н	Bucket pivotal point mm
I	Overhead loading height mm
J	Dumping height mm
K	Dumping width mm
	Stacking height mm
	Turning radius (tyres) mm
DIN	MENSIONS WITH THE LONG LOADING SYSTEM
В	Length mm
	Middle of front axle to tip tooth mm
Н	Bucket pivotal point mm
ı	Overhead loading height mm
J	Dumping height mm
K	Dumping width mm

50	75	5085	5095	5085T
	,_		20 /2	20021
2450	0	2450/2480	2480	2590
5080	0	5280	5410	5890
1720	0	1720	1720	1720
300		300/330	330	330
2020	0	2020	2020	2020
1570	0	1770	1900	2270
1490	0	1490	1490	1490
1750	0	1850	1950	1850
3068	5	3260/3290	3290	3610/4690
2918	5	3110	3090	3440/4520
2400	0	2530	2580	3010/4010
650		635	650	620/1080
2800	0	3000/3030	3030	3390/4470
2840	0	2840	2840	2840
5180	0	5600/5650	5650	-
1670	0	2090	2190	-
3260	0	3520/3550	3550	-
3110	0	3370	3400	-
2530	0	2820	2820	-
635		730	730	-

Load-bearing capacity diagram.



This brochure is only for general product information. If interested, we will gladly make you an offer. The descriptions, illustrations and technical data are not binding and do not necessarily represent the standard design. We reserve the right to make changes. Despite the greatest care and diligence applied, we cannot rule out deviations from the images or measures, errors in calculation, misprints or omissions in this brochure. We therefore do not give a warranty for the correctness and completeness of our statements in this prospectus.



Kramer-Werke GmbH
Wacker Neuson Straße 1
88630 Pfullendorf
Deutschland
Tel. 00 800 90 20 90 20*
Fax +49(0)7552 9288-234
info@kramer.de www.kramer.de

